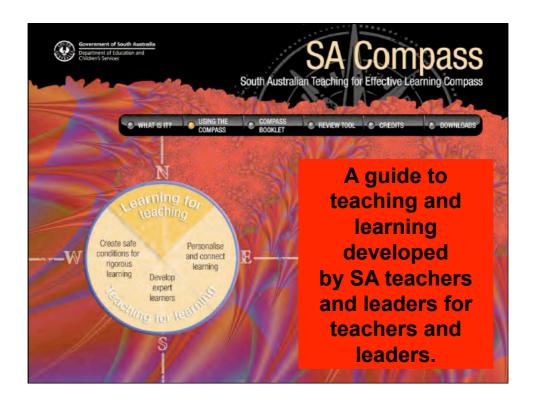
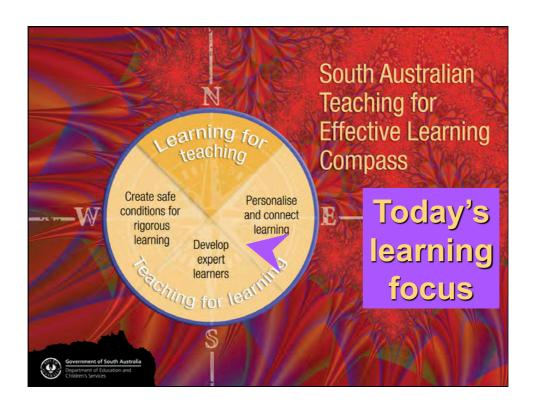
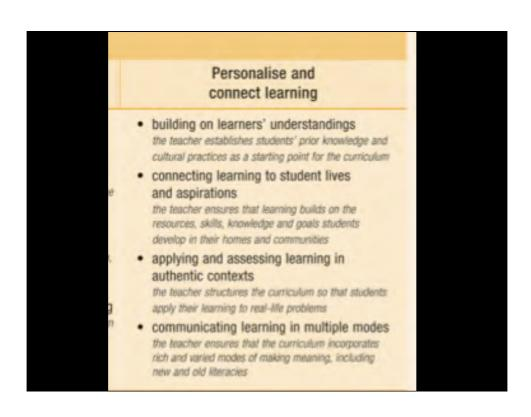


## Housekeeping

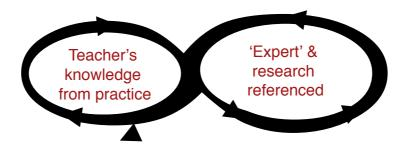
- Please sign on receipts available from registration desk at morning tea
- Mobile phones silent
- Toilets through rear doors to the right
- Programme times Morning Tea 10.45 11.00am, Lunch 1-1.45pm, Close 3.00pm
- Morning Tea provided lunch self managed Bistro: book at morning tea, shopping centre cafes
- Handouts –Powerpoint available on the Learning to Learn website next week www.learningtolearn.sa.edu.au
- Emergency exits lakeside
- Certificates
- Need something? find Lyn Thompson Curriculum Services team member- at the rego table to help –







#### L2L approach to Professional Learning



## a mutually informing relationship

#### SETTING THE SCENE

#### **Activity:**

Reflect on a time of learning for you when you considered it to be personalised and the learning made strong connections for you.

Jot down elements of your story

Identify the factors that made it personalised

Identify the factors that meant it connected with you/for you.

Share your story and the identified factors with your group and see if you can come up with the common or universal elements

© Julia Atkin, 2008

## **Vygotsky's Zone of Proximal Development**

Anxiety!

Difficulty of task

Zone of proximal development

**Boredom** 

Level of skill

#### **KNOWING ABOUT-**

PROPOSITIONAL KNOWLEDGE

How can I define this? How can I describe it?

How can I explain this to someone? Is there a Rule?

Formulae?

#### **UNDERSTANDING**

- CONCEPTUAL KNOWLEDGE

How can I express this as an image?

What's an analogy for it? What's it like? Make a model

### Mu Dictionary

**Illustration** 

Examples Labels

Facts Methods Instructions

Methods Skills

KNOWING EXAMPLES, KNOWING

**HOW**— FACTUAL, PROCEDURAL

**KNOWLEDGE** 

Stories Poems

Attitudes, feelings

Can I express this musically What am I going to do with what I

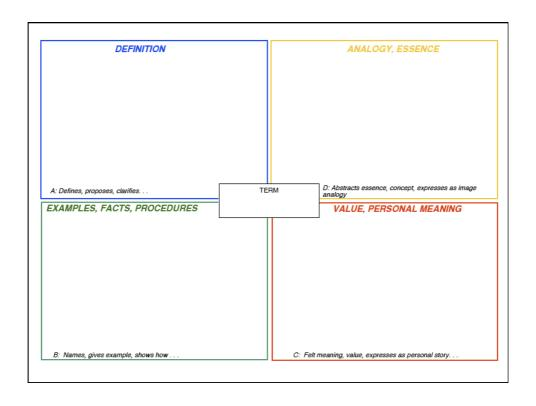
know and can do?

SO WHAT? WHAT'S THIS GOT TO DO

WITH ME & MY LIFE?

PERSONAL STORY KNOWLEDGE

© Julia Atkin, 2004



# 

#### SETTING THE SCENE

#### **Activity:**

Separate your stories into those that involved a teacher – those that did not.

What did the teacher DO that helped make it personalised /connected?

What were the attributes of the learner that meant that the learning was personalised and connected?

© Julia Atkin, 2008

## Creating a *Mu Dictionary* Definition of 'Personalised Learning'

#### **Activity:**

Take the Mu Dictionary template.

Jot down the elements of your story in PERSONAL

STORY KNOWLEDGE

Now think of a metaphor for personalised learning – what's it like? What's an image for 'personalised learning'?' Jot down in the Conceptual Knowledge – top right quadrant.

© Julia Atkin, 2008

